

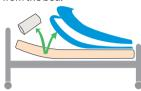




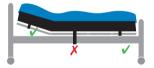
System Installation

The following describes the procedures for initial system set up.

a. Remove all covers, sheets and mattress from the bed.



- b. On a standard bed, position the Mattress on top of bed frame, top cover facing upwards and air hoses at the foot of the bed for Control Unit positioning.
- Attach to the bed by securing the adjustable straps under each end of your bed. Ensure buckles are securely fastened and straps are pulled tight.



On a profiling bed, secure the adjustable straps around the moveable sections of the bed frame.

Do not secure mattress straps to bed side rails as straps will tear.

 d. To avoid any risk of damage to the Mattress ensure there are no sharp objects which may come in contact with it.

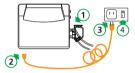
Check that the attachment of the Mattress does not interfere with the movement or operation of the bed.

Control Unit Activation

 Position Control Unit by hanging hooks over foot board, side rails of the bed or place unit on the floor under the bed.



b. Connect the Handle to the Control Unit.
 Ensure air hoses do not kink between frame and Control Unit.



- Insert power cord into the Control Unit, then plug into a grounded electrical outlet. (See technical specification on cover)
- d. Press the power button for at least two seconds to activate the Control Unit. The pressure LEDs will flash indicating the system has activated. The system will be ready for use in 30 minutes. To shorten the installation time please use a rapid inflator or contact an authorised local Direct Health are distributor.



- e. When initial inflation is complete, the first four Pressure LEDs plus Alternating Mode LED will illuminate to indicate the system is ready for use (system automatically defaults to Alternating Mode at start-up).
- f. Once the Mattress Replacement is fully inflated, bedding can be replaced. Secure sheets loosely enough to ensure they do not interfere with cell alternation.

Technical specification

Digital micro controlle	r	
10/12 minutes		
220~240VAC, 50Hz 0.2A for Control Unit		
Mains Plug – 3AMP Control Unit – 1AMP (x	:1)	
12VA		
CE		
17 cells where of 1 static head cell 16 alternating cells 2 side former cells		
	s height with foam 18	ROmm)
· · · · · · · · · · · · · · · · · · ·		eiaht N/A
Length Width Height Weight	2000mm ± 20mm 880mm ± 10mm 180mm ± 10mm 10.3kgs	-
Height Width Depth Weight	270mm 290mm 170mm 3.5kgs	
210D PA/TPU		
420 PA/PVC		
Bio compatible PU/knitted PES, multi-way stretch(Dartex)		
Handle connector		
Rapid Release Handle		
Non-continuous		
Air humidity Ambient temperature	30% to 75% 10°C to 40°C	(10% to 70%) (-10°C to 60°C)
Class II equipment	Type B applied part	
Control Unit Mattress	2 years 2 years	
	10/12 minutes 220~240VAC, 50Hz 0.2A for Control Unit Mains Plug – 3AMP Control Unit – 1AMP (x 12VA CE 17 cells where of 1 static head cell 16 alternating cells 2 side former cells 150mm (total mattres AB pattern (or 1 in 2 cy 180kgs /28ST Length Width Height Weight Height Width Depth Weight 210D PA/TPU 420 PA/PVC Bio compatible PU/kni Handle connector Rapid Release Handle Non-continuous Air humidity Ambient temperature Class II equipment	220~240VAC, 50Hz 0.2A for Control Unit Mains Plug – 3AMP Control Unit – 1AMP (x1) 12VA CE 17 cells where of 1 static head cell 16 alternating cells 2 side former cells 150mm (total mattress height with foam18 AB pattern (or 1 in 2 cycle) 180kgs /28ST Minimum patient we Width 880mm ± 10mm Height 180mm ± 10mm Weight 10.3kgs Height 270mm Width 290mm Depth 170mm Weight 3.5kgs 210D PA/TPU 420 PA/PVC Bio compatible PU/knitted PES, multi-way some selection of the property of the proper

 $lack \Delta$ All product specifications are subject to change without notice.

CONTACT INFORMATION
Authorised local Distributor



COMPANY INFORMATION

Direct Healthcare Services Ltd

Company's registered number: 5252571

Registered Office:

Unit 8, Withey Court, Western Industrial Estate,

Caerphilly, Wales, UK CF83 1BQ Tel: +44(0) 845 459 9831

Fax: +44 (0) 845 459 9832 info@direct-healthcare.org.uk www.direct-healthcare.org.uk