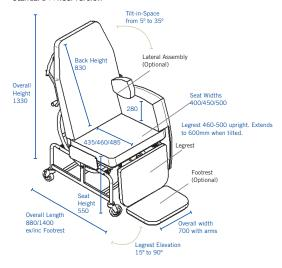
# CHNICALSPECIFICATION



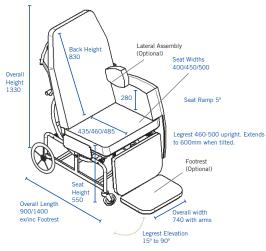
# FLORIEN II



### Standard Wheel Version



# Large Wheel Version



Dimensions in mm

#### General Use

- Nursing and residential homes
- General care of the elderly wards and bedside use
- Domestic home environments
- Hospices
- For those that side transfer
- General nursing care for the semi and non-ambulant user

#### Features and Benefits

- Mechlock operated Tilt-in-Space positioning and Legrest elevation
- Removable arms for easier side transference
- Three seat length options: 435mm,460mm, 485mm (to be specified at time of manufacture)
- Articulated integral head support
- Ergonomically positioned push handle
- Two wheel options: I 00mm wheels, braked at rear and Large wheel version available with 315mm rear wheels with brake bar
- 25° negative legrest angle to help accommodate knee contractures
- Supremely comfortable moulded backrest to enhance the sitting experience

#### Pressure Relieving Seat Options (integral)

- Intelli-Gel® Integral seat module
- Transflo Gel seat module
- Reflexion™ Foam seat module

#### Accessories

- Flip up footrest
- Adjustable lateral supports
- Universal or Cushioned Headrest
- Lap-Belt
- Pelvic Positioners
- Universal Tray
- Flat Seat Board

## Weight Limit

180kg/28 stone













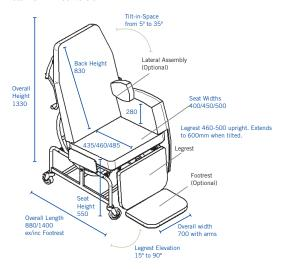




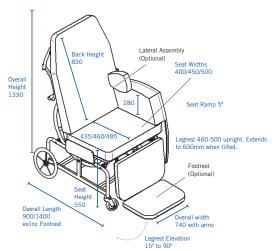




#### Standard Wheel Version



# Large Wheel Version



Dimensions in mm